The University of the State of New York
REGENTS HIGH SCHOOL EXAMINATION

MATHEMATICS B

Thursday, June 23, 2005 — 9:15 a.m. to 12:15 p.m., only

Print Your Name:			
Print Your School's Nan	e:		

Print your name and the name of your school in the boxes above. Then turn to the last page of this booklet, which is the answer sheet for Part I. Fold the last page along the perforations and, slowly and carefully, tear off the answer sheet. Then fill in the heading of your answer sheet.

Scrap paper is not permitted for any part of this examination, but you may use the blank spaces in this booklet as scrap paper. A perforated sheet of scrap graph paper is provided at the end of this booklet for any question for which graphing may be helpful but is not required. Any work done on this sheet of scrap graph paper will not be scored. Write all your work in pen, except graphs and drawings, which should be done in pencil.

This examination has four parts, with a total of 34 questions. You must answer all questions in this examination. Write your answers to the Part I multiple-choice questions on the separate answer sheet. Write your answers to the questions in Parts II, III, and IV directly in this booklet. Clearly indicate the necessary steps, including appropriate formula substitutions, diagrams, graphs, charts, etc. The formulas that you may need to answer some questions in this examination are found on page 19.

When you have completed the examination, you must sign the statement printed at the end of the answer sheet, indicating that you had no unlawful knowledge of the questions or answers prior to the examination and that you have neither given nor received assistance in answering any of the questions during the examination. Your answer sheet cannot be accepted if you fail to sign this declaration.

Notice...

A graphing calculator, a straightedge (ruler), and a compass must be available for you to use while taking this examination.

The use of any communications device is strictly prohibited when taking this examination. If you use any communications device, no matter how briefly, your examination will be invalidated and no score will be calculated for you.

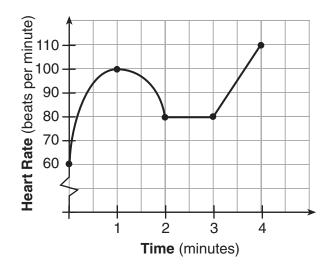
DO NOT OPEN THIS EXAMINATION BOOKLET UNTIL THE SIGNAL IS GIVEN.

Part I

Answer all questions in this part. Each correct answer will receive 2 credits. No partial credit will be allowed. For each question, write on the separate answer sheet the numeral preceding the word or expression that best completes the statement or answers the question. [40]

1 The accompanying graph shows the heart rate, in beats per minute, of a jogger during a 4-minute interval.

Use this space for computations.



What is the range of the jogger's heart rate during this interval?

(1) 0-4

(3) 0-110

(2) 1-4

- (4) 60–110
- 2 If sin θ is negative and cos θ is negative, in which quadrant does the terminal side of θ lie?
 - (1) I

(3) III

(2) II

- (4) IV
- 3 Expressed as a function of a positive acute angle, sin (-230°) is equal to
 - (1) $\sin 50^{\circ}$

- $(3) \cos 50^{\circ}$
- $(2) -\sin 50^{\circ}$
- (4) $-\cos 50^{\circ}$

4 Written in simplest form, the expression $\frac{x^2 - 9x}{45x - 5x^2}$ is equivalent to

Use this space for computations.

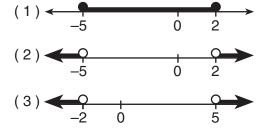
 $(1) \frac{1}{5}$

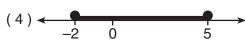
 $(3) \ 5$

 $(2) -\frac{1}{5}$

(4) -5

5 Which graph represents the solution set for the expression |2x + 3| > 7?





6 What are the coordinates of the center of the circle represented by the equation $(x + 3)^2 + (y - 4)^2 = 25$?

(1) (3,4)

(3) (-3,4)

(2) (3,-4)

(4) (-3,-4)

7 What is the mean of the data in the accompanying table?

Scores	Frequency
(X_i)	(f_i)
25	3
20	2
11	5
10	4

(1) 11

(3) 15

(2) 14.5

(4) 16

8 In a given rectangle, the length varies inversely as the width. If the length is doubled, the width will

Use this space for computations.

(1) be divided by 2

(3) be multiplied by 2

(2) remain the same

(4) increase by 2

9 Impedance measures the opposition of an electrical circuit to the flow of electricity. The total impedance in a particular circuit is given by the formula $Z_T = \frac{Z_1 Z_2}{Z_1 + Z_2}$. What is the total impedance of a circuit, Z_T , if $Z_1 = 1 + 2i$ and $Z_2 = 1 - 2i$?

(1) 1

(2) 0

 $(4) -\frac{3}{2}$

10 If $\log a = x$ and $\log b = y$, what is $\log a\sqrt{b}$?

(1) x + 2y

 $(3) \ \frac{x+y}{2}$

(2) 2x + 2y

 $(4) x + \frac{y}{2}$

11 Which relation is a function?

(1) xy = 7

(2) x = 7

(3) $x^2 - y^2 = 7$ (4) $x^2 + y^2 = 7$

12 Which equation, when graphed on a Cartesian coordinate plane, would best represent an elliptical racetrack?

(1) $3x^2 + 10y^2 = 288,000$ (3) 3x + 10y = 288,000

(2) $3x^2 - 10y^2 = 288,000$ (4) 30xy = 288,000

13 The expression $\frac{2+i}{3+i}$ is equivalent to

Use this space for computations.

- $(1) \frac{6 + 5i}{8}$ $(2) \frac{6 + i}{8}$
- (3) $\frac{7-5i}{10}$

- $(4) \frac{7+i}{10}$
- **14** For which quadratic equation is the axis of symmetry x = 3?
 - (1) $y = -x^2 + 3x + 5$ (3) $y = x^2 + 6x + 3$ (2) $y = -x^2 + 6x + 2$ (4) $y = x^2 + x + 3$
- 15 A crate weighing w pounds sits on a ramp positioned at an angle of θ with the horizontal. The forces acting on this crate are modeled by the equation $Mw \cos \theta = w \sin \theta$, where M is the coefficient of friction. What is an expression for M in terms of θ ?
 - (1) $M = \tan \theta$
- (3) $M = \sec \theta$
- (2) $M = \cot \theta$
- (4) $M = \csc \theta$
- **16** If $(a^x)^{\frac{2}{3}} = \frac{1}{a^2}$, what is the value of x?
 - (1) 1

(3) -3

(2) 2

- (4) -1
- 17 What is the third term in the expansion of $(\cos x + 3)^5$?
 - (1) $90 \cos^2 x$
- (3) $60 \cos^3 x$
- (2) $270 \cos^2 x$
- (4) $90 \cos^3 x$

18 Which equation has imaginary roots?

Use this space for computations.

- (1) x(5 + x) = 8
- (3) x(x + 6) = -10
- (2) x(5-x) = -3
- (4) (2x + 1)(x 3) = 7

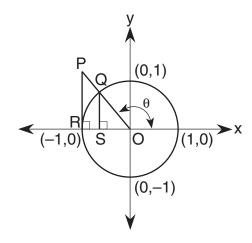
19 The graphs of the equations $y = 2^x$ and y = -2x + a intersect in Quadrant I for which values of a?

- (1) 0 < a < 1
- (3) $a \ge 1$

(2) a < 1

 $(4) \ a > 1$

20 In the accompanying diagram, \overline{PR} is tangent to circle O at R, $\overline{QS} \perp \overline{OR}$, and $\overline{PR} \perp \overline{OR}$.



Which measure represents $\sin \theta$?

(1) *SO*


(3) PR


(2) RO

(4) QS

Part II

Answer all questions in this part. Each correct answer will receive 2 credits. Clearly indicate the necessary steps, including appropriate formula substitutions, diagrams, graphs, charts, etc. For all questions in this part, a correct numerical answer with no work shown will receive only 1 credit. [12]





Math. B – June '05

24 Express in simplest form:	$\frac{1}{x}$ +	$\frac{1}{x+3}$
-------------------------------------	-----------------	-----------------

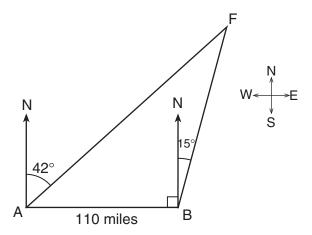
25 A landscape architect is designing a triangular garden to fit in the corner of a lot. The corner of the lot forms an angle of 70° , and the sides of the garden including this angle are to be 11 feet and 13 feet, respectively. Find, to the *nearest integer*, the number of square feet in the area of the garden.

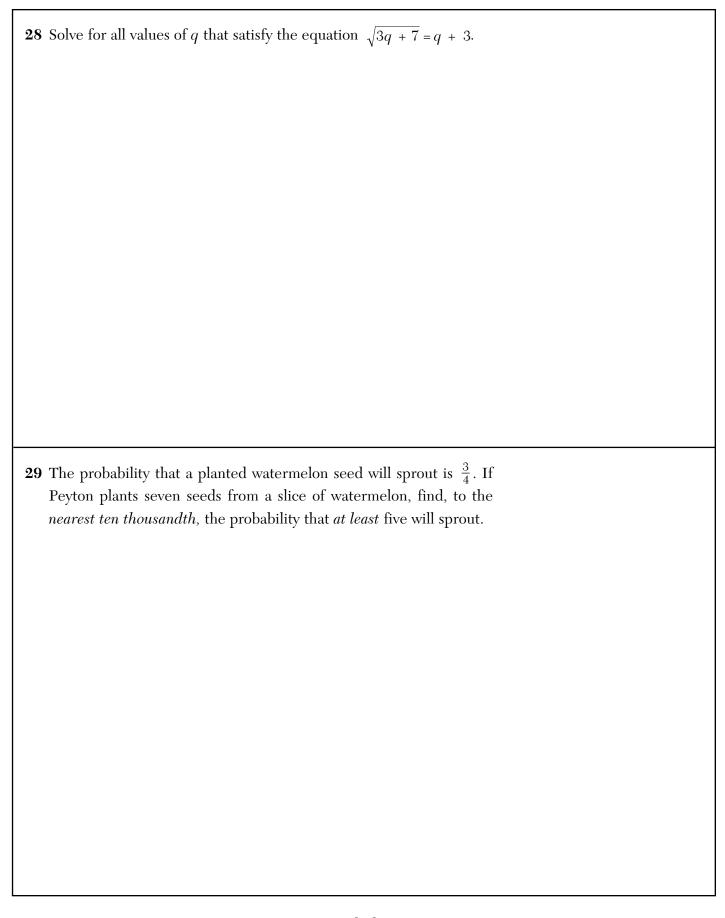
26 A certain drug raises a patient's heart rate, $h(x)$, in beats per minute, according to the function $h(x) = 70 + 0.2x$, where x is the bloodstream drug level, in milligrams. The level of the drug in the patient's bloodstream is a function of time, t , in hours, according to the formula $g(t) = 300(0.8)^t$. Find the value of $h(g(4))$, the patient's heart rate in beats per minute, to the <i>nearest whole number</i> .	

Math. B - June '05 [10]

Answer all questions in this part. Each correct answer will receive 4 credits. Clearly indicate the necessary steps, including appropriate formula substitutions, diagrams, graphs, charts, etc. For all questions in this part, a correct numerical answer with no work shown will receive only 1 credit. [24]

27 As shown in the accompanying diagram, two tracking stations, A and B, are on an east-west line 110 miles apart. A forest fire is located at F, on a bearing 42° northeast of station A and 15° northeast of station B. How far, to the *nearest mile*, is the fire from station A?

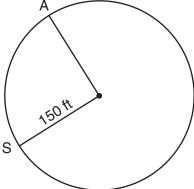




Math. B – June '05 [12]


30 Find, to the <i>nearest degree</i> , all values of θ in the interval $0^{\circ} \le \theta < 360^{\circ}$ that satisfy the equation $3 \cos 2\theta + \sin \theta - 1 = 0$.	

31 Kathy and Tami are at point A on a circular track that has a radius of 150 feet, as shown in the accompanying diagram. They run counterclockwise along the track from A to S , a distance of 247 feet. Find, to the <i>nearest degree</i> , the measure of minor arc AS .
A



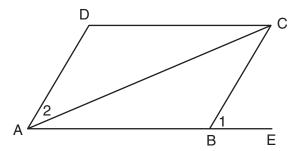
Math. B - June '05 [14]

32 The height of a projectile is modeled by the equation $y = -2x^2 + 38x + 10$, where x is time, in seconds, and y is height, in feet. During what interval of time, to the *nearest tenth of a second*, is the projectile at least 125 feet above ground? [The use of the accompanying grid is optional.]



Answer all questions in this part. Each correct answer will receive 6 credits. Clearly indicate the necessary steps, including appropriate formula substitutions, diagrams, graphs, charts, etc. For all questions in this part, a correct numerical answer with no work shown will receive only 1 credit. [12]

33 Given: parallelogram ABCD, diagonal \overline{AC} , and \overline{ABE}



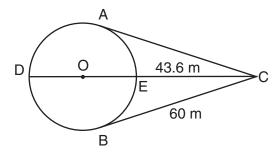
Prove: $m\angle 1 > m\angle 2$

Math. B - June '05 [16]

34 An architect is designing a park with an entrance represented by point C and a circular garden with center O, as shown in the accompanying diagram. The architect plans to connect three points on the circumference of the garden, A, B, and D, to the park entrance, C, with walkways so that walkways \overline{CA} and \overline{CB} are tangent to the garden, walkway \overline{DOEC} is a path through the center of the garden, $\widehat{mADB}:\widehat{mAEB}=3:2$, BC=60 meters, and EC=43.6 meters.

Find the measure of the angle between walkways \overline{CA} and \overline{CB} .

Find the diameter of the circular garden, to the nearest meter.



Math. B – June '05 [17]

Formulas

Area of Triangle

 $K = \frac{1}{2}ab \sin C$

Functions of the Sum of Two Angles

 $\sin (A + B) = \sin A \cos B + \cos A \sin B$ $\cos (A + B) = \cos A \cos B - \sin A \sin B$

Functions of the Difference of Two Angles

 $\sin (A - B) = \sin A \cos B - \cos A \sin B$ $\cos (A - B) = \cos A \cos B + \sin A \sin B$

Law of Sines

 $\frac{a}{\sin A} = \frac{b}{\sin B} = \frac{c}{\sin C}$

Law of Cosines

 $a^2 = b^2 + c^2 - 2bc \cos A$

Functions of the Double Angle

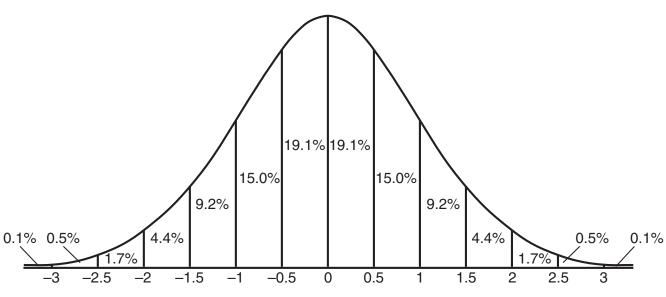
 $\sin 2A = 2 \sin A \cos A$ $\cos 2A = \cos^2 A - \sin^2 A$ $\cos 2A = 2 \cos^2 A - 1$ $\cos 2A = 1 - 2 \sin^2 A$

Functions of the Half Angle


$$\sin \frac{1}{2}A = \pm \sqrt{\frac{1 - \cos A}{2}}$$
$$\cos \frac{1}{2}A = \pm \sqrt{\frac{1 + \cos A}{2}}$$

Normal Curve


Standard Deviation



Scrap Graph Paper — This sheet will *not* be scored.



Scrap Graph Paper — This sheet will *not* be scored.



Tear Here

The University of the State of New York

REGENTS HIGH SCHOOL EXAMINATION

MATHEMATICS B

Thursday, June 23, 2005 — 9:15 a.m. to 12:15 p.m., only

ANSWER SHEET

_			emale Grade
Your		e recorded on this answer rt I estions in this part.	sheet.
3	7 8	12	
The declaration	ers for Parts II, III, and IV so n below should be signed when the close of this examination, that I have neither given nor received assist	hen you have completed the	e examination. questions or answers prior to
		Signature	

		MATH	EMATICS	В
Questi	on	Maximum Credit	Credits Earned	Rater's/Scorer's Initials
Part I 1	-20	40		
Part II	21	2		
	22	2		
	23	2		
	24	2		
	25	2		
	26	2		
Part III	27	4		
	28	4		
	29	4		
	30	4		
	31	4		
	32	4		
Part IV	33	6		
	34	6		
Maximu Total	ım	88		
iolai			Total Raw	Checked by

Score (from conversion table)